Differential measurements of jet substructure and partonic energy loss in Au + Au collisions at $\sqrt{s_{NN}} = 200 \text{ GeV}$

```
M. S. Abdallah, B. E. Aboona, J. Adam, L. Adamczyk, J. R. Adams, J. K. Adkins, G. Agakishiev, R. Adams, J. K. Adkins, G. Agakishiev, L. Adamczyk, J. R. Adams, J. K. Adkins, J. G. Agakishiev, L. Adamczyk, L. Adams, J. R. Adams, J. K. Adkins, J. K. Adkins, J. R. Adams, J. R. A
                                         I. Aggarwal, <sup>41</sup> M. M. Aggarwal, <sup>41</sup> Z. Ahammed, <sup>60</sup> I. Alekseev, <sup>3,35</sup> D. M. Anderson, <sup>55</sup> A. Aparin, <sup>28</sup> E. C. Aschenauer, <sup>6</sup>
                          M. U. Ashraf, <sup>11</sup> F. G. Atetalla, <sup>29</sup> A. Attri, <sup>41</sup> G. S. Averichev, <sup>28</sup> V. Bairathi, <sup>53</sup> W. Baker, <sup>10</sup> J. G. Ball Cap, <sup>20</sup> K. Barish, <sup>10</sup> A. Behera, <sup>52</sup> R. Bellwied, <sup>20</sup> P. Bhagat, <sup>27</sup> A. Bhasin, <sup>27</sup> J. Bielcik, <sup>14</sup> J. Bielcikova, <sup>38</sup> I. G. Bordyuzhin, <sup>3</sup> J. D. Brandenburg, <sup>6</sup> A. V. Brandin, <sup>35</sup> I. Bunzarov, <sup>28</sup> X. Z. Cai, <sup>50</sup> H. Caines, <sup>63</sup> M. Calderón de la Barca Sánchez, <sup>8</sup> D. Cebra, <sup>8</sup> I. Chakaberia, <sup>31,6</sup> P. Chaloupka, <sup>14</sup> B. K. Chan, <sup>9</sup> F-H. Chang, <sup>37</sup> Z. Chang, <sup>6</sup> N. Chankova-Bunzarova, <sup>28</sup> A. Chatterjee, <sup>11</sup> S. Chattopadhyay, <sup>60</sup>
        D. Chen, <sup>10</sup> J. Chen, <sup>49</sup> J. H. Chen, <sup>18</sup> X. Chen, <sup>48</sup> Z. Chen, <sup>49</sup> J. Cheng, <sup>57</sup> M. Chevalier, <sup>10</sup> S. Choudhury, <sup>18</sup> W. Christie, <sup>6</sup> X. Chu, <sup>6</sup>
H. J. Crawford, M. Csanád, M. Daugherity, T. G. Dedovich, R. L. Di Carlo, L. Didenko, P. Dixit, X. Dong, J. L. Drachenberg, E. Duckworth, J. C. Dunlop, N. Elsey, L. Engelage, G. Eppley, S. Esumi, S. C. Evdokimov, A. Ewigleben, C. Eyser, R. Fatemi, F. M. Fawzi, S. Fazio, P. Federic, S. Fazio, P. Federic, R. Fatemi, R. Fatemi, C. J. Feng, Y. Feng, P. Filip, E. Finch, P. Y. Fisyak, A. Francisco, C. Fu, H. L. Fulek, C. A. Gagliardi, S. T. Calatanh, R. G. L. F. Galatanh, R. G. L. F. G. L. 
                                                    T. Galatyuk, <sup>15</sup> F. Geurts, <sup>45</sup> N. Ghimire, <sup>54</sup> A. Gibson, <sup>59</sup> K. Gopal, <sup>23</sup> X. Gou, <sup>49</sup> D. Grosnick, <sup>59</sup> A. Gupta, <sup>27</sup> W. Guryn, <sup>6</sup>
                            A. I. Hamad, A. Hamed, Y. Han, S. Harabasz, M. D. Harasty, J. W. Harris, H. Harrison, C. S. He, W. He, R. X. H. He, H. Y. He, H. H. Huang, T. H. Harabasz, H. Harabasz, H. Harrison, H. Gapan, H. Ga
 H. Z. Huang, S. L. Huang, T. Huang, H. Huang, H. Huang, H. Huang, H. Z. Huang, G. L. Huang, G. L. Huang, H. Z. Huang, S. L. Huang, T. Huang, T. Huang, T. J. Huang, G. Igo, H. D. Isenhower, W. W. Jacobs, C. Jena, A. Jentsch, Y. Ji, J. Jia, 652 K. Jiang, K. Ju, E. G. Judd, S. Kabana, M. L. Kabir, S. Kagamaster, L. Kabir, L. Kabir, M. L. Kabir, M. K. Kagamaster, D. Kalinkin, S. K. Kang, D. Kapukchyan, K. Kauder, H. W. Ke, D. Keane, A. Kechechyan, M. Kelsey, L. Y. V. Khyzhniak, D. P. Kikoła, L. Kim, B. Kimelman, D. Kincses, L. Kisel, M. A. Kiseley, A. G. Knospe, H. S. Ko, M. K. Kauder, M. K. Kauder, M. K. Kauder, M. Kiseley, M. Kelsey, M. Kelsey
       L. Kochenda, S. L. K. Kosarzewski, L. Kramarik, P. Kravtsov, L. Kumar, L. Kumar, R. Ku
                                                                       H. S. Matis,<sup>31</sup> J. A. Mazer,<sup>46</sup> N. G. Minaev,<sup>43</sup> S. Mioduszewski,<sup>55</sup> B. Mohanty,<sup>36</sup> M. M. Mondal,<sup>52</sup> I. Mooney,<sup>62</sup> D. A. Morozov,<sup>43</sup> A. Mukherjee,<sup>16</sup> M. Nagy,<sup>16</sup> J. D. Nam,<sup>54</sup> Md. Nasim,<sup>22</sup> K. Nayak,<sup>11</sup> D. Neff,<sup>9</sup> J. M. Nelson,<sup>7</sup>
                                  D. A. Molozov, A. Mukherjee, M. Nagy, J. D. Nam, Md. Nasim, K. Nayak, D. Neff, J. M. Nelson, D. B. Nemes, M. Nie, G. Nigmatkulov, T. Niida, R. Nishitani, L. V. Nogach, T. Nonaka, A. S. Nunes, G. Odyniec, A. Ogawa, S. Oh, V. A. Okorokov, B. S. Page, R. Pak, J. Pan, A. Pandav, A. K. Pandav, A. K. Pandey, N. Panebratsev, P. Parfenov, B. Pawlik, D. Pawlowska, C. Perkins, L. Pinsky, R. L. Pintér, J. Pluta, L. Pintér, G. Ponimatkin, J. Porter, M. Posik, V. Prozorova, N. K. Pruthi, M. Przybycien, J. Putschke, P. H. Qiu, A. Quintero, C. Racz, S. K. Radhakrishnan, N. Raha, R. L. Ray, R. Reed, R. Reed, R. Reed, R. L. Ray, R. R. Reed, R. L. Ray, R. Reed, R. L. Ray, R. R. L.
                                                           M. Robotkova, <sup>38</sup> O. V. Rogachevskiy, <sup>28</sup> J. L. Romero, <sup>8</sup> D. Roy, <sup>46</sup> L. Ruan, <sup>6</sup> J. Rusnak, <sup>38</sup> N. R. Sahoo, <sup>49</sup> H. Sako, <sup>58</sup>
                                                                                                                                    S. Salur, <sup>46</sup> J. Sandweiss, <sup>63,*</sup> S. Sato, <sup>58</sup> W. B. Schmidke, <sup>6</sup> N. Schmitz, <sup>33</sup> B. R. Schweid, <sup>52</sup> F. Seck, <sup>15</sup>
                   J. Seger, M. Schmidz, B. R. Schweid, F. Seck, J. Seger, M. Schmidz, B. R. Schweid, F. Seck, J. Seger, M. Sergeeva, R. Seto, D. P. Seyboth, N. Shah, L. Shahaliev, R. Schweid, F. Seck, J. Seger, M. Sergeeva, R. Seto, D. P. Seyboth, N. Shah, L. Shahaliev, R. V. Shahaliev, R. Schweid, F. Seck, J. Shahaliev, R. Schweid, F. Seck, J. Seger, M. Seger, M. Shahaliev, R. Schweid, F. Seck, J. Seck, J. Seger, M. Seger, J. Seck, J. Seck, J. Seger, M. Seger, J. Seck, J. Seck, J. Seck, J. Seger, J. Seger, J. Seck, J. 
                       T. D. S. Stanislaus, <sup>59</sup> M. Stefaniak, <sup>61</sup> D. J. Stewart, <sup>63</sup> M. Strikhanov, <sup>35</sup> B. Stringfellow, <sup>44</sup> A. A. P. Suaide, <sup>47</sup> M. Sumbera, <sup>38</sup>
                                                                                                                             B. Summa, <sup>42</sup> X. M. Sun, <sup>11</sup> X. Sun, <sup>12</sup> Y. Sun, <sup>48</sup> Y. Sun, <sup>21</sup> B. Surrow, <sup>54</sup> D. N. Svirida, <sup>3</sup> Z. W. Sweger, <sup>8</sup>
 P. Szymanski, <sup>61</sup> A. H. Tang, <sup>6</sup> Z. Tang, <sup>48</sup> A. Taranenko, <sup>35</sup> T. Tarnowsky, <sup>34</sup> J. H. Thomas, <sup>31</sup> A. R. Timmins, <sup>20</sup> D. Tlusty, <sup>13</sup> T. Todoroki, <sup>58</sup> M. Tokarev, <sup>28</sup> C. A. Tomkiel, <sup>32</sup> S. Trentalange, <sup>9</sup> R. E. Tribble, <sup>55</sup> P. Tribedy, <sup>6</sup> S. K. Tripathy, <sup>16</sup> T. Truhlar, <sup>14</sup> B. A. Trzeciak, <sup>14</sup> O. D. Tsai, <sup>9</sup> Z. Tu, <sup>6</sup> T. Ulrich, <sup>6</sup> D. G. Underwood, <sup>4,59</sup> I. Upsal, <sup>45</sup> G. Van Buren, <sup>6</sup> J. Vanek, <sup>38</sup> A. N. Vasiliev, <sup>43</sup> (<sup>5</sup> T. Tribely, <sup>6</sup> S. Tribely
                                                    I. Vassiliev, <sup>17</sup> V. Verkest, <sup>62</sup> F. Videbæk, <sup>6</sup> S. Vokal, <sup>28</sup> S. A. Voloshin, <sup>62</sup> F. Wang, <sup>44</sup> G. Wang, <sup>9</sup> J. S. Wang, <sup>21</sup> P. Wang, <sup>48</sup>
     1. Vassiney, V. Verkest, F. Videbæk, S. Vokar, S. A. Volosini, F. Wang, G. Wang, J. S. Wang, F. Wang, Y. Wang, T. Wang, J. S. Wang, F. Wang, S. W. Wang, J. S. Wang, F. Wang, J. S. Wang, 
                                                                                                                                                                                                                                                                                                                                                                                                                                                                                             M. Zurek,<sup>4</sup> and M. Zyzak<sup>17</sup>
                                                                                                                                                                                                                                                                                                                                                                                                                                                                                                                          (STAR Collaboration)
                                                                                                                                                                                                                                                                                                                                                                                                 <sup>1</sup>Abilene Christian University, Abilene, Texas 79699
```

*Deceased.

²AGH University of Science and Technology, FPACS, Cracow 30-059, Poland

```
<sup>3</sup>Alikhanov Institute for Theoretical and Experimental Physics NRC "Kurchatov Institute,"
                                       Moscow 117218, Russia
                     <sup>4</sup>Argonne National Laboratory, Argonne, Illinois 60439
              <sup>5</sup>American University of Cairo, New Cairo 11835, New Cairo, Egypt
                   <sup>6</sup>Brookhaven National Laboratory, Upton, New York 11973
                 <sup>7</sup>University of California, Berkeley, Berkeley, California 94720
                    <sup>8</sup>University of California, Davis, Davis, California 95616
             <sup>9</sup>University of California, Los Angeles, Los Angeles, California 90095
                <sup>10</sup>University of California, Riverside, Riverside, California 92521
                   <sup>11</sup>Central China Normal University, Wuhan, Hubei 430079
                   <sup>12</sup>University of Illinois at Chicago, Chicago, Illinois 60607
                         <sup>13</sup>Creighton University, Omaha, Nebraska 68178
       <sup>14</sup>Czech Technical University in Prague, FNSPE, Prague 115 19, Czech Republic
                <sup>15</sup>Technische Universität Darmstadt, Darmstadt 64289, Germany
                 <sup>16</sup>ELTE Eötvös Loránd University, Budapest H-1117, Hungary
          <sup>17</sup>Frankfurt Institute for Advanced Studies FIAS, Frankfurt 60438, Germany
                               <sup>18</sup>Fudan University, Shanghai 200433
                     <sup>19</sup>University of Heidelberg, Heidelberg 69120, Germany
                          <sup>20</sup>University of Houston, Houston, Texas 77204
                          <sup>21</sup>Huzhou University, Huzhou, Zhejiang 313000
   <sup>22</sup>Indian Institute of Science Education and Research (IISER), Berhampur 760010, India
<sup>23</sup>Indian Institute of Science Education and Research (IISER) Tirupati, Tirupati 517507, India
                    <sup>24</sup>Indian Institute Technology, Patna, Bihar 801106, India
                        <sup>25</sup>Indiana University, Bloomington, Indiana 47408
    <sup>26</sup>Institute of Modern Physics, Chinese Academy of Sciences, Lanzhou, Gansu 730000
                           <sup>27</sup>University of Jammu, Jammu 180001, India
                 <sup>28</sup>Joint Institute for Nuclear Research, Dubna 141 980, Russia
                             <sup>29</sup>Kent State University, Kent, Ohio 44242
                   <sup>30</sup>University of Kentucky, Lexington, Kentucky 40506-0055
             <sup>31</sup>Lawrence Berkeley National Laboratory, Berkeley, California 94720
                       <sup>32</sup>Lehigh University, Bethlehem, Pennsylvania 18015
                   <sup>33</sup>Max-Planck-Institut für Physik, Munich 80805, Germany
                   <sup>34</sup>Michigan State University, East Lansing, Michigan 48824
           <sup>35</sup>National Research Nuclear University MEPhI, Moscow 115409, Russia
      <sup>36</sup>National Institute of Science Education and Research, HBNI, Jatni 752050, India
                         <sup>37</sup>National Cheng Kung University, Tainan 70101
              <sup>38</sup>Nuclear Physics Institute of the CAS, Rez 250 68, Czech Republic
                          <sup>39</sup>Ohio State University, Columbus, Ohio 43210
                   <sup>40</sup>Institute of Nuclear Physics PAN, Cracow 31-342, Poland
                          <sup>41</sup>Panjab University, Chandigarh 160014, India
             <sup>42</sup>Pennsylvania State University, University Park, Pennsylvania 16802
   <sup>43</sup>NRC "Kurchatov Institute", Institute of High Energy Physics, Protvino 142281, Russia
                       <sup>44</sup>Purdue University, West Lafayette, Indiana 47907
                              <sup>45</sup>Rice University, Houston, Texas 77251
                       <sup>46</sup>Rutgers University, Piscataway, New Jersey 08854
                   <sup>47</sup>Universidade de São Paulo, São Paulo 05314-970, Brazil
             <sup>48</sup>University of Science and Technology of China, Hefei, Anhui 230026
                       <sup>49</sup>Shandong University, Qingdao, Shandong 266237
   <sup>50</sup>Shanghai Institute of Applied Physics, Chinese Academy of Sciences, Shanghai 201800
           <sup>51</sup>Southern Connecticut State University, New Haven, Connecticut 06515
                  <sup>52</sup>State University of New York, Stony Brook, New York 11794
       <sup>53</sup>Instituto de Alta Investigación, Universidad de Tarapacá, Arica 1000000, Chile
                     <sup>54</sup>Temple University, Philadelphia, Pennsylvania 19122
                      <sup>55</sup>Texas A&M University, College Station, Texas 77843
                             <sup>56</sup>University of Texas, Austin, Texas 78712
                               <sup>57</sup>Tsinghua University, Beijing 100084
                   <sup>58</sup>University of Tsukuba, Tsukuba, Ibaraki 305-8571, Japan
                        <sup>59</sup>Valparaiso University, Valparaiso, Indiana 46383
                   <sup>60</sup>Variable Energy Cyclotron Centre, Kolkata 700064, India
```

⁶¹Warsaw University of Technology, Warsaw 00-661, Poland
 ⁶²Wayne State University, Detroit, Michigan 48201
 ⁶³Yale University, New Haven, Connecticut 06520



(Received 20 September 2021; accepted 11 January 2022; published 21 April 2022)

The STAR collaboration presents jet substructure measurements related to both the momentum fraction and the opening angle within jets in p+p and Au+Au collisions at $\sqrt{s_{NN}}=200\,\mathrm{GeV}$. The substructure observables include SoftDrop groomed momentum fraction (z_g) , groomed jet radius (R_g) , and subjet momentum fraction (z_{SJ}) and opening angle (θ_{SJ}) . The latter observable is introduced for the first time. Fully corrected subjet measurements are presented for p+p collisions and are compared to leading-order Monte Carlo models. The subjet θ_{SJ} distributions reflect the jets leading opening angle and are utilized as a proxy for the resolution scale of the medium in Au+Au collisions. We compare data from Au+Au collisions to those from p+p which are embedded in minimum-bias Au+Au events in order to include the effects of detector smearing and the heavy-ion collision underlying event. The subjet observables are shown to be more robust to the background than z_g and R_g . We observe no significant modifications of the subjet observables within the two highest-energy, back-to-back jets, resulting in a distribution of opening angles and the splittings that are vacuumlike. We also report measurements of the differential dijet momentum imbalance (A_J) for jets of varying θ_{SJ} . We find no qualitative differences in energy loss signatures for varying angular scales in the range $0.1 < \theta_{SJ} < 0.3$, leading to the possible interpretation that energy loss in this population of high-momentum dijet pairs, is due to soft medium-induced gluon radiation from a single color charge as it traverses the medium.

DOI: 10.1103/PhysRevC.105.044906

I. INTRODUCTION

Since the start of heavy-ion collisions at the Relativistic Heavy Ion Collider (RHIC), all the experiments have aimed at elucidating the properties of the hot and dense emergent state of matter called the quark-gluon plasma (QGP) [1–4]. Measurements in heavy-ion collisions aim at studying various aspects of the QGP connected to its initial state, bulk evolution, and interactions with hard-scattered partons (quarks and gluons). Jets [5], which are clusters of final-state particles resulting from the quantum chromodynamics (QCD) evolution, i.e., fragmentation of hard-scattered partons, are a well-established probe of the QGP. The progenitor partons are produced almost immediately with large-enough Q^2 , the 4-momentum transfer squared of the hard process, such that its formation time is less than that of the QGP. For each hard-scattered parton, the resulting parton shower traverses the QGP, probing its entire lifetime, and is measured as collections of collimated final-state particles (jets) in the detectors. Therefore any modifications to the jet energy and structure in Au + Au relative to those in p + p or p + Aucollisions [6,7] are interpreted as effects arising due to the transport properties of the QGP¹ and are often referred to as jet quenching [10–13]. First-generation measurements at RHIC, which studied the phenomenon of jet quenching utilized highmomentum hadrons as proxies for jets and found a marked suppression of high transverse momentum (p_T) hadron yield [14,15]. In addition, in high-multiplicity or central Au + Aucollisions the measured yields of associated hadrons in the back-to-back azimuthal region, with respect to a high- p_T trigger particle, were suppressed when compared to those in p+p or d+Au collisions [6,7]. Comparison of the high- p_T hadron yield in Au+Au collisions to the yield in binary-scaled p+p collisions, provided evidence of suppression and energy loss of color-charged partons in the QGP due to increased medium-induced radiation and scattering within the medium along the parton shower.

The next generation measurements utilized reconstructed jets (i.e., groups of particles clustered via algorithms) that provided a better proxy for the initial hard-scattered parton's kinematics [5,16–21] and which facilitated direct comparisons to calculations and models that implemented partonic energy loss in the medium [22-25]. Jet nuclear modification factors and coincidence measurements at RHIC [26-32] and the Large Hadron Collider [33-47] also showed suppression of the jet yield, implying jet energy loss. Since jets are collective objects, the third generation of measurements studied modifications to the jet structure via the jet fragmentation functions [9,26,39,48–53], jet shapes [54–58], jet mass [59–61], and also to their substructure via modified splittings [62–64]. From dihadron, jet-hadron, and jet structure measurements, we observed that quenched jets have significantly enhanced (suppressed) yields of low- (high-) momentum constituents. The enhanced soft-constituents were found farther away from the jet axis, i.e., the periphery of the jets. This has been recently understood as an important signature of the medium response [65–69].

The modifications to the jet structure indicate the essential need for studying jet quenching with a more differential approach. Since jet evolution in vacuum is characterized by a momentum fraction and opening angle as given by the DGLAP equations [70–72], one might expect jet quenching mechanisms to depend on the jet shower topology [73–75].

¹While cold nuclear matter effects on jet production have been recently quantified in theoretical frameworks [8], their effects on jet fragmentation are still considered to be negligible [9].

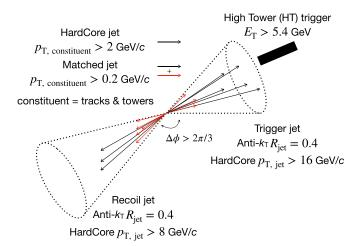


FIG. 1. Description of the dijet event selection noting the trigger and recoil jets along with the HardCore and Matched jets which include the hard and soft constituents in the black and red colored arrows, respectively. The high tower trigger is shown in the thick black shaded region in the trigger jet region. The thrust axes for HardCore and Matched jets can be slightly different since they are associated via ΔR matching criterion.

Inclusive jet quenching measurements essentially integrate over all jet shower topologies. On the other hand, differential measurements of energy loss for jets, when tagged based on their shower topology via a substructure observable, can potentially isolate the varying mechanisms of jet quenching, which in turn leads to further stringent constraints on QGP transport parameters. In addition to energy loss being related to path length through the medium [12,13,76–79], jet-medium interactions could also depend on the coherence length of the medium [80,81]. Recent theoretical studies have shown that, depending on medium coherence length [82-84], jets with similar kinematics but with a two-prong vs. one-prong structure (where a prong is a jetlike object within a jet) lose significantly different amounts of energy [73,81,85–90]. This dependence is a direct consequence of the transverse separation distance between the two prongs, at the time of formation, being greater or less than the resolution/coherence length of the medium [73,81]. Since the latter cannot be directly measured, the subjet angular separation is chosen as its proxy.² This resolving power is a direct application of the jet opening angle being greater or smaller than the coherence length.

We calculate the dijet asymmetry for trigger and recoil jets (see Fig. 1), defined as

$$A_{J} \equiv \frac{p_{\mathrm{T,jet}}^{\mathrm{trigger}} - p_{\mathrm{T,jet}}^{\mathrm{recoil}}}{p_{\mathrm{T,jet}}^{\mathrm{trigger}} + p_{\mathrm{T,jet}}^{\mathrm{recoil}}},\tag{1}$$

as a quantitative measure of jet quenching effects for jets of varying angular scales. For dijet selections in Au + Au collisions at RHIC, the highest p_T jet is biased to originate

preferentially from production vertices in the periphery of the overlap region of the colliding ions [91], often referred to as a surface bias. Since the quenched energy of these recoil jets is found to be contained in soft particles (with $0.2 < p_T < 2 \text{ GeV}/c$) that are distributed around the jet axis [26], the dependence of quenching on the angular scales can be studied by comparing the same measurement for narrowvs. wide-angle jets. If the jet opening angle, as defined by a substructure observable, is smaller than the medium coherence length, then the two prongs (hereafter referred to as subjets) are unresolved by the medium and will be quenched as an effective single color charge [81]. On the other hand, if the jet opening angle is larger than the coherence length, then the two prong remain resolved within the medium and as a result, two color charges undergo independent interactions with the medium, resulting in larger energy loss of their parent parton. These differential types of measurements constitute a first attempt at tagging jet populations impacted by varying energy loss mechanisms such as medium induced radiation, as in the coherent/decoherent picture, or medium induced splittings that result in modifications to the jet substructure.

The paper is organized as follows. Section II introduces the STAR detector and the datasets used in this analysis along with the jet reconstruction parameters. The measurements of SoftDrop observables are presented in Sec. III including a study of the sensitivity of these observables to the underlying event in heavy-ion collisions. In Sec. IV measurements of fully corrected two-subjet observables in p + p collisions are introduced and compared to leading-order Monte Carlo (MC) simulations. Their observability in the heavy-ion collision environment is also discussed. The measurements of the subjet observables in Au + Au collisions are presented in Sec. V along with differential measurements of the dijet asymmetry for recoil jets with varying opening angle. A summary and discussion of the implications of these findings and an outlook to the future regarding such differential measurements are given in Sec. VI.

II. ANALYSIS DETAILS

A. STAR Detector

STAR is a large, multipurpose detector at RHIC [92]. It consists of a solenoidal magnet and multiple detectors used for triggering, tracking, particle identification and calorimetry. This analysis uses charged tracks from the Time Projection Chamber (TPC) [93] and neutral energy recorded by the Barrel Electromagnetic Calorimeter (BEMC) [94]. Charged tracks assigned to the primary vertex are required to have a global distance of closest approach to the primary vertex of less than 1 cm, greater or equal to 20 fit points in the TPC, and at least 52% of the maximum number of fit points possible to eliminate split tracks. The BEMC consists of 4800 individual towers, with a tower size of 0.05×0.05 in $\eta \times \phi$. Any event with a $p_T > 30 \text{ GeV}/c$ charged-particle track is discarded due to poor momentum resolution, and to be consistent, events with BEMC tower $E_T > 30 \,\text{GeV}$ are also rejected. To avoid the double-counting of charged-particle track energy and the energy deposition in the corresponding

²Subjet separation distance at formation is approximately c τ_f θ , where τ_f is the formation time and θ is the measured two-prong opening angle.

matched BEMC tower, the full track energy (assuming pion mass) is subtracted from the tower energy. This procedure is referred to as a 100% hadronic correction. This approach has been used in past STAR publications [28,95,96] with the desirable effect of providing good jet energy resolution. Any towers with $E_T < 0~{\rm GeV}$ after hadronic correction are ignored in the analysis.

B. Dataset and jet reconstruction

We analyze Au + Au collisions and the corresponding p + p reference data at $\sqrt{s_{NN}} = 200$ GeV recorded by STAR in 2007 and 2006, respectively, with a high tower (HT) trigger requiring at least one online calorimeter tower with $E_T > 5.4$ GeV. The triggered data corresponds to an integrated luminosity of 11.3 pb⁻¹ and 0.6 nb⁻¹ for p + p and Au + Au collisions, respectively. We also utilize p + p data at the same center-of-mass energy taken in 2012^3 for the fully corrected measurements. Events from all datasets are required to have the primary vertex within 30 cm of the center of the TPC detector along the beam direction. Centrality in Au + Au events estimates the overlap of the two colliding nuclei and is determined by the raw charged-particle multiplicity in $|\eta| < 0.5$ within the TPC [28]. We report results for the most central (0-20%) Au + Au collisions.

In HT triggered Au + Au collisions we utilize two separate jet collections, both clustered on tracks and towers (denoted as Ch + Ne in the figures) with the anti- k_T algorithm [19,97] with the resolution parameter R = 0.4, called HardCore and Matched dijets. HardCore jets are clustered with constituents (tracks and towers) with $2 < p_T(E_T) < 30 \text{ GeV}/c$ (GeV), and Matched jets utilize constituents with $0.2 < p_T(E_T) <$ 30 GeV/c (GeV) and are geometrically matched to the HardCore jets [28] as shown in Fig. 1. Due to the high p_T constituent threshold, the HardCore jets are effectively free of combinatorial background. The background is subtracted from the Matched jets via the constituent subtraction method [98], with parameters $\alpha = 2$ and the maximum allowed distance between a particle and a ghost is set to 1.0 in order to suppress the underlying event contribution to the jet. Dijet pairs are selected with the trigger HardCore jet $[\Delta R_{\rm jet,HT} = \sqrt{(\phi_{\rm jet} - \phi_{\rm HT})^2 + (\eta_{\rm jet} - \eta_{\rm HT})^2} < 0.4]$ and recoil HardCore jet $(\Delta \phi_{\text{jet,HT}} > 2\pi/3)$, both having minimum jet p_T requirements $(p_{\text{T,jet}}^{\text{trigger}} > 16 \text{ GeV/c}, p_{\text{T,jet}}^{\text{recoil}} > 8 \text{ GeV/c})$. We also require that the trigger HardCore is the state of the state also require that the trigger HardCore jet has larger transverse momenta than the recoil HardCore jet which results in the dijet asymmetry as defined in Eq. (1) to be positive for HardCore dijets. We do not impose any momentum thresholds on the Matched dijets and as a result the Matched A_I can be positive or negative.

To make meaningful comparisons to the Au + Au data, the p + p reference events are embedded into the 0-20%

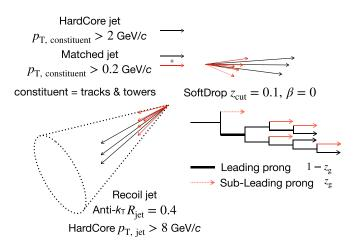


FIG. 2. Visualization of the SoftDrop declustering step applied on a recoil jet resulting in the selection of the leading and subleading prongs.

most-central Au + Au data from the minimum-bias dataset⁴ to capture the effect of the large fluctuations in background energy density in high-multiplicity Au + Au collisions. The embedded reference is denoted as $p + p \oplus Au + Au$ henceforth. The relative difference in detector performance is taken into account since the TPC experiences a degradation in efficiency as the event multiplicity increases. Thus, chargedparticle tracks in a p + p event are artificially removed according to the tracking efficiency ratio between Au + Au and p + p collisions, which is approximately 90% for most track momenta and rapidity. This procedure consequently enables a direct comparison of the p + p data to Au + Au data at the detector level, including the effects of the fluctuating underlying event. A description of the detector effects necessary to compare a model calculation with the measured data at the detector level is provided in the Appendix.

Systematic uncertainties in the embedded $p + p \oplus Au +$ Au reference are indicated by the shaded region and are estimated by the difference in detector performance for both the TPC and the BEMC between the two datasets as was done in the previous publication [28]. The ratio of the TPC tracking efficiencies for Au + Au and p + p collisions is approximately $90 \pm 7\%$. The effect of this systematic uncertainty is assessed by repeating the p + p embedding procedure with the respective minimum (83 \pm) and maximum (97 \pm) relative efficiency. The uncertainty due to the tower gain is assessed by repeating the measurement and varying the energy of all towers by $\pm 2\%$. The resulting uncertainty from the tower energy scale is negligible compared to that of the tracking efficiency. The final reported uncertainties are the quadrature sum of the relative tracking efficiency uncertainty and the relative tower energy scale uncertainty. There are no systematic

³This dataset and its corresponding simulations and detector corrections are identical in procedure to a previous STAR publication [96].

⁴The STAR minimum-bias trigger requires an event to have signals in both forward scintillator Vertex Position Detectors, along with a requirement of at least one neutron in each Zero Degree Calorimeter (ZDC). This biases toward a requirement of hadronic interaction of both the Au ions.

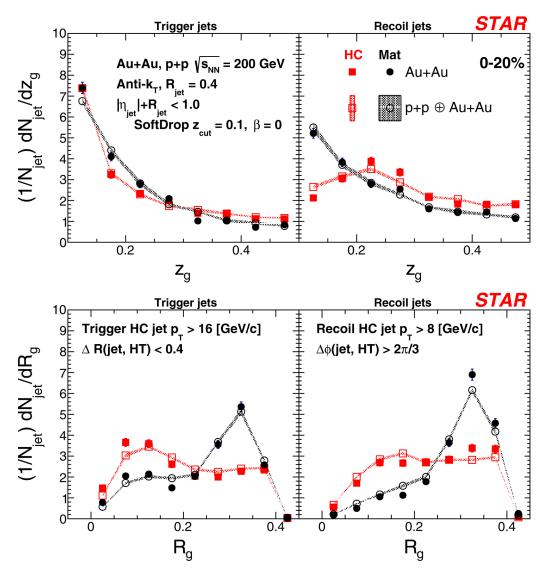


FIG. 3. Distributions of softDrop z_g (top) and R_g (bottom) for trigger (left) and recoil (right) jets for Au + Au data (filled symbols) and the $p + p \oplus \text{Au} + \text{Au}$ reference (open symbols). The shaded regions represent systematic uncertainty in the embedded reference. The red and black points represent HardCore and Matched jets, respectively.

uncertainties on the Au + Au data presented in this measurement since it is at the detector-level and thus uncertainties are only presented for our embedded reference.

III. SOFTDROP JET SUBSTRUCTURE

The SoftDrop [99,100] grooming algorithm removes soft, wide-angle radiation from a sequentially clustered jet. This is achieved by recursively declustering the jet's branching history and discarding prongs until the transverse momenta $p_{T,1}$, $p_{T,2}$ of the current pair of prongs fulfill the SoftDrop conditions,

$$z_g = \frac{\min(p_{\text{T},1}, p_{\text{T},2})}{p_{\text{T},1} + p_{\text{T},2}} > z_{\text{cut}} \left(\frac{R_g}{R_{\text{jet}}}\right)^{\beta},$$

$$R_g = \Delta R_{1,2} = \sqrt{\Delta \eta_{1,2}^2 + \Delta \phi_{1,2}^2},$$
(2)

where R_g is the opening angle between the two prongs and R_{jet} is the jet resolution parameter. The current analysis sets $\beta = 0$, and we adopt the default choice $z_{\text{cut}} = 0.1$ [101]. In p + p collisions, the SoftDrop grooming procedure results in reducing the nonperturbative contributions to the jet which aids in translating the splitting in a jet tree to a partonic splitting via the DGLAP splitting functions. The two SoftDrop observables, z_g and R_g , were shown to be sensitive to the momentum and angular scales in p + p collisions in a recent STAR publication [96], wherein the data were compared to both MC event generators and theoretical calculations. Measuring the z_g in heavy-ion collisions opens up the possibility of studying modifications to the splitting kernel, a characteristic aspect in some energy loss models [80,81], but it could also indicate changes due to quenching of the subjets after a vacuumlike fragmentation. A diagrammatic representation of the SoftDrop algorithm on a recoil jet is shown in Fig. 2, which highlights the declustered tree and the leading and

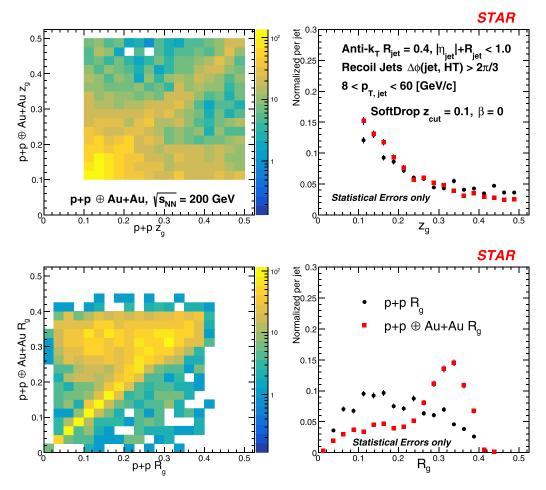


FIG. 4. Left panels: Correlation studies due to the heavy-ion underlying event for SoftDrop z_g (top) and R_g (bottom). Right panels: The projections along the x and y axes shown with only statistical errors.

subleading prongs which are utilized in the measurements of z_g and R_g . It is important to note that the first selected split could indeed be different for HardCore and Matched jets due to the inclusion of the softer components of the jet.

Figure 3 shows the SoftDrop z_g (top) and R_g (bottom) for trigger (left) and recoil (right) jets with $p_T > 16 \text{ GeV}/c$ and $p_T > 8 \text{ GeV}/c$, respectively. The Au + Au data are represented by solid symbols compared to the $p + p \oplus Au + Au$ results in open markers. HardCore (Matched) jets are shown in the red squares (black circles). For both z_g and R_g we find no significant difference in the shape of the distributions between Au + Au and $p + p \oplus Au + Au$ as a consequence of jet quenching. The apparent peak in the HardCore z_g distribution (as seen in the red markers in the top right panel) is due to a kinematic constraint arising from a jet constituent threshold of 2 GeV/c. We observe significant differences in the R_g distribution between HardCore and Matched jets (both trigger and recoil) where the latter peaks at values closer to 0.33. Given that HardCore jets are less affected by the combinatorial background, the Matched jet R_g shows its sensitivity to the underlying event. The 0.33 peak of the Matched jet R_g is indicative of a geometric selection of particles at the edge of an R = 0.4 jet that pass the grooming requirement and are contained within the jet.

We further quantify the effect of the underlying event on SoftDrop observables by embedding p+p events into minimum-bias Au + Au events. Jets are found in both p+p

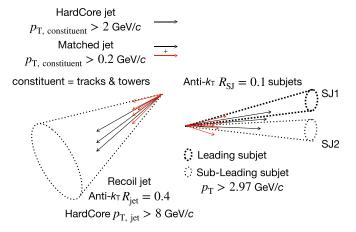


FIG. 5. Visualization of the subjet definition and the selection of the leading and subleading subjets which are utilized in the selection of narrow/wide jets. The thrust axes for HardCore and Matched jets can be slightly different since they are associated via ΔR matching criterion.

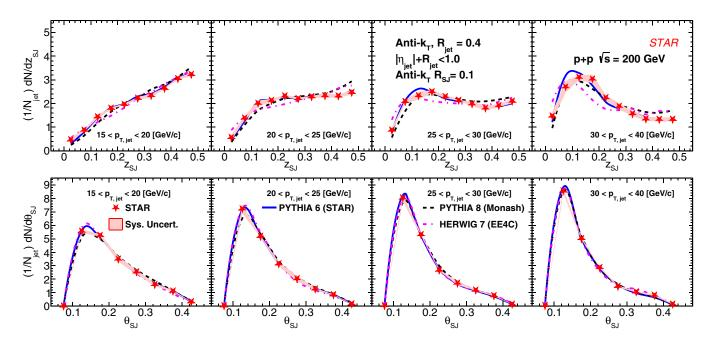


FIG. 6. Distributions of fully unfolded two-subjet observables z_{SJ} in the top panels and θ_{SJ} in the bottom panels for inclusive jets in p+p collisions shown in the red star markers, compared to leading-order MC event generators PYTHIA 8 (black), PYTHIA 6 (blue), and Herwig 7 (magenta) for low- p_T jets on the left to high- p_T jets on the right. The shaded red regions represent the systematic uncertainties in the data points.

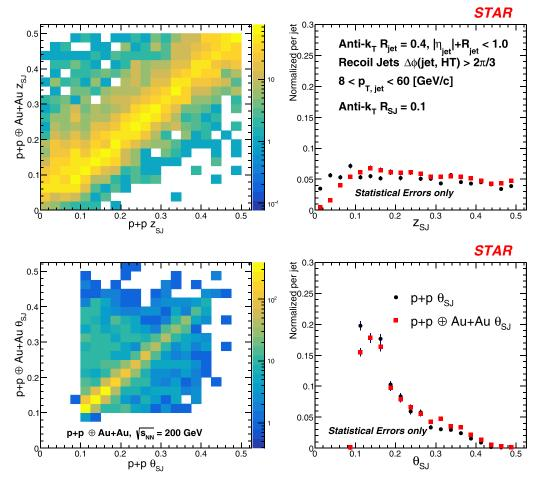


FIG. 7. Left panels: Correlation studies of the two subjet observables z_{SJ} (top row) and θ_{SJ} (bottom row) similarly to Fig. 4. Right panels: The projections along x and y axes shown with only statistical errors.

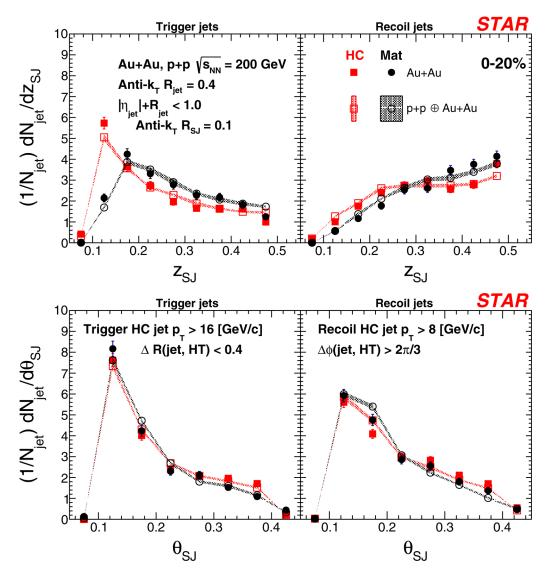


FIG. 8. Distributions of subjet observables z_{SJ} (top) and θ_{SJ} (bottom) for trigger (left panels) and recoil (right panels) jets. The Au + Au plots are shown in the filled markers whereas the open markers represent $p + p \oplus Au + Au$ which includes the shaded regions representing systematic uncertainty. The red and black points represent HardCore and Matched jets, respectively.

and $p+p\oplus \mathrm{Au}+\mathrm{Au}$ embedding data and these jets are then matched geometrically. The SoftDrop observables in the two datasets are compared via a two-dimensional correlation. The left panels in Fig. 4 show this correlation where the x axis represents the observable from the p+p jet and the y axis the corresponding value for the embedded, constituent subtracted $p+p\oplus \mathrm{Au}+\mathrm{Au}$ jet. In the right panels, individual projections of the z_g (top right) and R_g (bottom right) are shown with the p+p data in filled black circles and the $p+p\oplus \mathrm{Au}+\mathrm{Au}$ data in filled red boxes.

While the one-dimensional z_g distributions in the two datasets are similar, we do not observe a significant diagonal correlation between substructure observables. The effect of the underlying event is prominent in the R_g , where the correlation shows a particular failure mode of the SoftDrop algorithm (with default parameters $z_{\text{cut}} = 0.1$ and $\beta = 0$) in which particles from the underlying event, that are not correlated with

the jet by definition, make it through the grooming procedure and end up being selected as the first, hardest split. One can indeed modify the grooming procedure to reduce the nondiagonal component in the correlation by varying the grooming criterion [102]. Since we aim to tag jets based on their inherent angular scales via an opening angle, the subsequent bias on the surviving jet population due to a momentum fraction threshold essentially gets varied and convoluted for jets of varying jet kinematics. Thus, we present a new class of observables that characterizes jet substructure via reclustered subjets.

IV. MOMENTUM AND ANGULAR SCALES VIA SUBJETS

The idea of utilizing subjets to probe jet substructure has been explored recently in theoretical studies where subjets are considered as advantageous probes to quantify jet-medium interactions [86]. We introduce and measure subjet observables

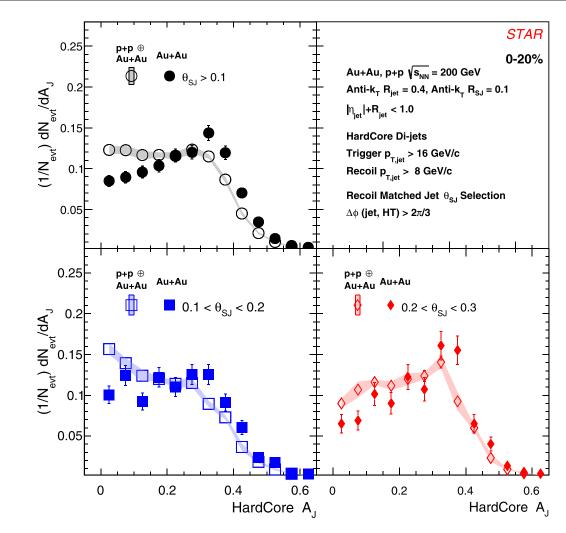


FIG. 9. Distributions of HardCore dijet asymmetry (A_J) for events with leading and subleading cuts of 16 and 8 GeV/c, respectively. The filled markers correspond to Au + Au data and the open markers along with the shaded regions show $p + p \oplus \text{Au} + \text{Au}$ reference. The black distributions do not have any cuts on θ_{SJ} , whereas for the blue and red distributions, selections on recoil Matched jets with $0.1 < \theta_{\text{SJ}} < 0.2$ and $0.2 < \theta_{\text{SJ}} < 0.3$ are applied. The vertical error bars represent statistical uncertainty on the data points.

for the first time where anti- k_T R = 0.4 jet constituents are reclustered with the anti- k_T clustering algorithm with smaller $R_{\rm SJ}$ and the two highest p_T subjets are considered as shown in Fig. 5. The momentum fractions and opening angle are defined as follows:

$$z_{SJ} = \frac{\min(p_{T,SJ1}, p_{T,SJ2})}{p_{T,SJ1} + p_{T,SJ2}},$$

$$\theta_{SJ} = \Delta R(SJ1, SJ2),$$
(3)

where SJ1 and SJ2 are the leading and subleading subjets, respectively. The fully corrected subjet distributions, $z_{\rm SJ}$ (top) and $\theta_{\rm SJ}$ (bottom) in p+p collisions are measured for inclusive anti- k_T , R=0.4 jets. Figure 6 shows $z_{\rm SJ}$ and $\theta_{\rm SJ}$ with a subjet radius of $R_{\rm SJ}=0.1$ for various jet p_T selections increasing from left to right. The data in the red star markers (along with the total systematic uncertainty in the shaded red regions) were corrected via an iterative Bayesian unfolding technique as implemented in the RooUnfold framework [103]. The correction procedures and systematic uncertain-

ties are identical to the procedure outlined in a recent STAR publication [96].

There are four major sources of uncertainties, described in order of importance as the source and its corresponding variation in parentheses: tracking efficiency in p + p collisions $(\pm 4\%)$, BEMC tower energy scale $(\pm 3.8\%)$, hadronic correction (50–100%), and the unfolding correction. The systematic uncertainties due to the unfolding procedure include changing the iteration parameter (2–6) and varying the shape of the prior distribution. The default prior in the unfolding procedure is PYTHIA 6 [104] with the STAR tune [95,96], where PYTHIA 8 [105] using the Monash tune and HERWIG 7 [106,107] using the EE4C tune serve as systematic variations. The data are compared to leading-order MC predictions such as PYTHIA 6 (blue), PYTHIA 8 (black), and HERWIG 7 (pink). The z_{SJ} distributions show small but significant differences for $p_{T,\text{jet}} > 25 \text{ GeV}/c$ with the MC predictions, whereas the θ_{SJ} exhibit very good agreement between data and predictions. We also find a characteristic change in the shape of the z_{SJ} distribution as the jet p_T increases. The mean value of the

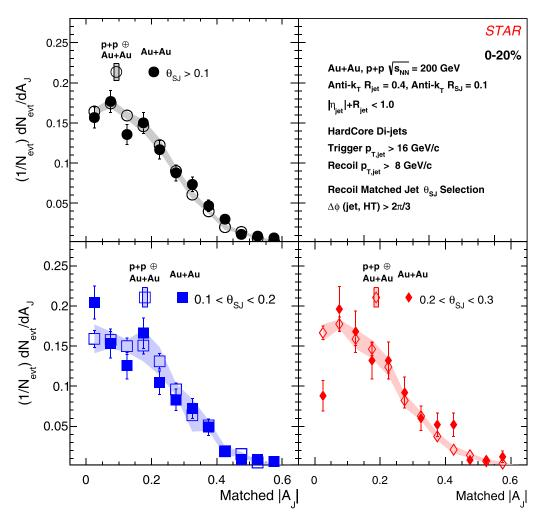


FIG. 10. Distributions of Matched dijet asymmetry $(|A_J|)$ for events with leading and subleading cuts of 16 and 8 GeV/c (for HardCore jets), respectively. The filled markers correspond to Au + Au data and the open markers along with the shaded regions show $p + p \oplus \text{Au} + \text{Au}$ reference. The black distributions do not have any cuts on the subjet θ_{SJ} , whereas for the blue and red distributions, selections on recoil Matched jets with $0.1 < \theta_{\text{SJ}} < 0.2$ and $0.2 < \theta_{\text{SJ}} < 0.3$ are applied. The vertical error bars represent statistical uncertainty on the data points.

 $\theta_{\rm SJ}$ shifts to smaller values and one of the subjets effectively captures the jet core. We also note that the $\theta_{\rm SJ}$ distribution is quantitatively similar for the different MC, which have different parton showers and hadronization models and accurately reproduce the distribution in data, which points to the stability of the $\theta_{\rm SJ}$ observable.

Before measuring these substructure observables in Au + Au collisions, we studied the impact of the underlying event by embedding PYTHIA 8 p+p events into Au + Au minimum-bias events. For a given subjet radius ($R_{\rm SJ}=0.1$) we estimated an effective subjet p_T threshold in order to reduce sensitivity to the fluctuating background. A subjet p_T threshold of $p_T > 2.97~{\rm GeV}/c$ was calculated by taking the mean (μ) plus 3σ limit estimated from random cone studies.⁵

It is important to note that the subjet selection criteria is based on absolute p_T as opposed to SoftDrop, which employs a momentum fraction ($z_{\rm cut}$) threshold. Given that these jets undergo interactions with the medium at a characteristic energy scale, a momentum fraction cut could impose a hitherto unknown, varying survivor bias in the selected jet population based on the jet kinematics. By selecting jets based on a subjet $p_{\rm T,SJ} > 2.97~{\rm GeV}/c$ cut, the selection scale is constant with respect to jet momenta and the bias in the surviving jet population can be theoretically quantified.

The effects of the underlying event on the two subjet observables are also explored in a procedure identical to the one described in the previous section. Figure 7 shows the correlation matrix on the left and the individual distributions on the right for z_{SJ} (top row) and θ_{SJ} (bottom row). In contrast to SoftDrop observables, we find that both subjet observables, z_{SJ} and θ_{SJ} , have a relatively strong diagonal correlation along with an overlap in the distributions themselves as shown in the right panels of Fig. 7. The robustness of the two subjet observables facilitates a direct comparison between Au + Au

⁵This procedure involves dropping circles of radius R = 0.1 inside the PYTHIA 8 jets embedded in minimum-bias Au + Au events with a random center $\eta - \phi$ within the jet cone.

and $p + p \oplus Au + Au$ results where the effect of the underlying event is effectively negated.

Figure 8 shows the subjet z_{SJ} (top) and θ_{SJ} (bottom) distributions for trigger jets (left panels) with $p_T > 16 \text{ GeV}/c$ and recoil (right panels) jets with $p_T > 8 \text{ GeV}/c$. HardCore and Matched jets are shown in the red squares and black circles, respectively, with $R_{SJ} = 0.1$ subjets. For both the HardCore and Matched jet distributions in each panel of Fig. 8, the differences between the Au + Au data and the $p + p \oplus Au + Au$ reference distribution are negligible indicating, once again, no significant modification of the jet substructure due to jet quenching. Given that the substructure results are similar, we may conclude that the recoil jets in the kinematic range studied in this analysis fragment in a vacuumlike environment. The θ_{SJ} for Matched jets, in stark contrast to the SoftDrop R_g , peaks at small values which include a natural lower cutoff at the subjet radius. Dijet pairs are selected based on the recoil Matched jet θ_{SI} , and we define narrow (wide) recoil jets as 0.1 (0.2) $< \theta_{SJ} <$ 0.2 (0.3). The narrow (wide) jets have a θ_{SJ} finding purity of 98% (75%) determined from the correlation matrix shown in the bottom left panel of Fig. 7.

V. DIJET ASYMMETRY DEPENDENCE ON ANGULAR SCALE

The differential measurements of momentum asymmetry for HardCore and Matched dijets (in $|A_I|$) are shown in Figs. 9 and 10, respectively. The black, blue, and red markers represent recoil jets with selections on their corresponding Matched jet θ_{SJ} , with the ranges [0.1, 0.4], [0.1, 0.2], and [0.2, 0.3] for inclusive, narrow, and wide jets, respectively. The selection on the θ_{SJ} , reflects the available resolution due to the statistics in the data sample. We observe a clear dijet imbalance indicating jet quenching effects in Au + Au collisions for all HardCore jets including the wide angle jets. The Matched jets, on the other hand, are momentum balanced at RHIC energies, as is evident by the overlap between the Au + Au(filled) and $p + p \oplus Au + Au$ (open) markers. This is consistent with our earlier measurements [28] and agrees with the observation that both wide and narrow angle matched jets are, respectively, balanced with the reference with little change in their overall shapes. This indicates that the lost energy from the HardCore dijets is recovered in the softer particles $(0.2 < p_T < 2.0 \text{ GeV}/c)$ distributed around the jet cone of R = 0.4. While one might expect that for wider jets, the energy loss would spread to larger angles, we observe that within the available experimental resolution of θ_{SJ} , there is no significant difference in the energy loss signature of jets with $0.1 < \theta_{SJ} < 0.3$.

VI. CONCLUSIONS AND DISCUSSION

We present the first differential measurement of partonic energy loss in Au + Au collisions at $\sqrt{s_{NN}} = 200 \,\text{GeV}$ for jets tagged via their opening angle. The energy loss is quantified with measurements of the momentum asymmetry A_J , of specially selected dijet pairs. The differential nature of these measurements involves identifying and selecting jets

of a particular topology or substructure, i.e., those that have narrow vs. wide opening angles. Since we compare Au + Au data to an embedded $p + p \oplus Au + Au$ reference, we require the substructure observable to be sensitive to the jet kinematics, while simultaneously being insensitive to the heavy-ion underlying event. For SoftDrop observables with $z_{\text{cut}} = 0.1$ and $\beta = 0$, we find that the groomed jet radius (R_g) is impacted by the fluctuating underlying event and this results in a significant fraction of jets tagged with a fake splitting as shown in Fig. 4. This effect arises from background particles which satisfy the grooming criteria, thus complicating the use of R_g , particularly for larger opening angles.

While the fake split fraction might be reduced by limiting the analysis to high- p_T jets or by varying the SoftDrop grooming parameters, we instead introduced a new class of subjet observables, z_{SJ} and θ_{SJ} . In the present analysis the subjets are reclustered via the anti- k_T algorithm with the jet's constituents as input and with a smaller resolution parameter $R_{\rm SJ}=0.1$. We present the fully corrected subjet observables (θ_{SJ} and z_{SJ}) for p + p collisions, both of which display a gradual change in the jet shape from a broad to a narrow distribution as the jet momentum increases. This evolution with jet momentum, as shown in Fig. 6, indicates a transition from large momentum sharing (z_{SJ} peaked at large values) between the two leading subjets to a gradually more asymmetric momentum sharing for higher p_T jets. More importantly for our study, these subjet observables meet the requirement of being both sensitive to the jet kinematics and insensitive to the heavy-ion background via an absolute p_T threshold on the subjets as shown in the correlation studies in Fig. 7. This achievement contrasts with the SoftDrop method which uses a fractional momentum cut and thus has a jet p_T dependent bias due to the combination of quenching and surface bias effects on jet selection criteria at RHIC energies.

In comparing the substructure distributions for Au + Au data and the $p+p \oplus \text{Au} + \text{Au}$ reference for both trigger/recoil HardCore/Matched jets, we observe no significant differences in all cases, indicating that the splittings identified in jets via the subjet method are vacuumlike. Measurements of A_J for recoil jets of varying θ_{SJ} demonstrate no significant differences in the momentum balance/imbalance of Matched/HardCore dijet pairs for recoil jets with $0.1 < \theta_{\text{SJ}} < 0.2$ or $0.2 < \theta_{\text{SJ}} < 0.3$. These results support the conclusion that these particular selected dijets do not undergo significantly different jet-medium interactions under varying angular scales.

We can now develop a consistent picture of partonic energy loss for specially selected dijets at RHIC energies based on three significant features that we observe in our data. The first is that these recoil jets are expected to have smaller path lengths in the medium on average, owing to the restrictive dijet requirements which favor tangential production vertices, in comparison to an inclusive or semi-inclusive jet population. The second is the observation that the jet substructure distributions are comparable for Au + Au and $p + p \oplus \text{Au} + \text{Au}$ indicating vacuum like splitting. Third, the recovery of the quenched energy for recoil Matched jets is independent of the jet opening angle measured via the θ_{SJ} . Thus, we infer that the recoil jet's first hard splitting during jet evolution

possibly happens at formation times comparable to the shorter in-medium path length for tangential dijets, resulting in vacuum like distributions. Given that the HardCore recoil jets do undergo quenching, as shown by an imbalanced A_J , the medium interaction that these jets undergo happens at earlier times when the hard-scattered parton is traversing the medium.

These three features, together with the surface bias of unmodified trigger jets, lead us to a qualitative interpretation of the data that energy loss in these recoil jets is due to medium induced radiation from a single color charge. Because of the relatively small-scale resolution of the subjet opening angle in this measurement ($\Delta \theta_{SJ} = 0.1$), we were able to observe dijet balance/imbalance for both narrow and wide jets. From the similarity of the results for narrow and wide jets we conclude that there is no observational evidence of the characteristic signature of coherent or decoherent energy loss as the range of sampled jet opening angles encompasses the medium coherence length scale. The differential measurements presented here can now be utilized in stringent tests of various quenching models and also interpretations resulting from jet selection and fragmentation biases. These studies lead the community toward a study of soft gluon radiation in the QGP, as in the QCD analog of the Landau-Pomeranchuk-Migdal effect [78,108-110], which has long been expected to be a significant factor in parton energy loss at RHIC.

ACKNOWLEDGMENTS

We thank the RHIC Operations Group and RCF at BNL, the NERSC Center at LBNL, and the Open Science Grid consortium for providing resources and support. This work was supported in part by the Office of Nuclear Physics within the U.S. DOE Office of Science; the U.S. National Science Foundation; the Ministry of Education and Science of the Russian Federation; National Natural Science Foundation of China; Chinese Academy of Science; the Ministry of Science and Technology of China and the Chinese Ministry of Education; the Higher Education Sprout Project by Ministry of Education at NCKU; the National Research Foundation of Korea; Czech Science Foundation and Ministry of Education, Youth and Sports of the Czech Republic; Hungarian National Research, Development and Innovation Office; New National Excellency Programme of the Hungarian Ministry of Human Capacities; Department of Atomic Energy and Department of Science and Technology of the Government of India; the National Science Centre of Poland; the Ministry of Science, Education and Sports of the Republic of Croatia; RosAtom of Russia and German Bundesministerium für Bildung, Wissenschaft, Forschung and Technologie (BMBF) Helmholtz Association; Ministry of Education, Culture, Sports, Science, and Technology (MEXT) and Japan Society for the Promotion of Science (JSPS).

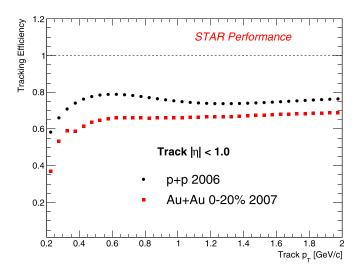


FIG. 11. TPC tracking efficiencies for the 2006 p + p and 2007 Au + Au datasets utilized in the embedding studies for tracks within $|\eta| < 1.0$.

APPENDIX: DETECTOR EFFECTS AND COMPARISONS

The Au + Au data in this publication are compared to an embedded reference at the detector level which presents the measurement without any correction for detector effects. We therefore provide the relevant performance parameters for the STAR detector, mainly the TPC and the BEMC. This enables predictions of MC models or theoretical calculations to be directly applied to the detector-level data. For charged-particle tracks in the TPC, the tracking efficiency is shown in Fig. 11 as a function of the track p_T for particles at midrapidity ($|\eta| < 1.0$). The red and black markers show the efficiencies for p + p and Au + Au 0–20% events taken during 2006 and 2007, respectively. The tracking efficiency is also assumed to be flat as a function of track momentum for $2.0 < p_T < 30 \text{ GeV/}c$ for both datasets. The TPC also produces a momentum smearing which is modeled by

$$\sigma = -0.026 + 0.02p_T^{\text{true}} + 0.003(p_T^{\text{true}})^2,$$
 (A1)

taken to be the same for both p + p and Au + Au collisions.

The BEMC has a spatial segmentation of 0.05×0.05 in (η,ϕ) with an energy resolution of $\sigma(E_T)=14\%/\sqrt{E_T}$ [94]. The hadronic correction procedure described at the beginning of Sec. II ensures that the energy deposited by charged particles in the BEMC is not double counted, such that $\sigma(E_T)$ estimates the error in the neutral energy of a jet.

In addition to the preceding detector effects, the impact of the heavy-ion underlying event on the jet momentum and substructure observables should be taken into account for direct comparison with the data presented here. These effects for the HardCore and Matched jet momenta are presented in the supplemental material of an earlier publication [28]. The left panels of Figs. 4 and 7 of this reference show the effect of the heavy-ion underlying event on the substructure observables.

- [1] J. Adams *et al.* (STAR Collaboration), Nucl. Phys. A **757**, 102 (2005).
- [2] K. Adcox *et al.* (PHENIX Collaboration), Nucl. Phys. A 757, 184 (2005).
- [3] B. B. Back *et al.* (PHOBOS Collaboration), Nucl. Phys. A 757, 28 (2005).
- [4] I. Arsene *et al.* (BRAHMS Collaboration), Nucl. Phys. A 757, 1 (2005).
- [5] G. F. Sterman and S. Weinberg, Phys. Rev. Lett. 39, 1436 (1977).
- [6] J. Adams *et al.* (STAR Collaboration), Phys. Rev. Lett. 91, 072304 (2003).
- [7] C. Adler *et al.* (STAR Collaboration), Phys. Rev. Lett. 90, 082302 (2003).
- [8] Z.-B. Kang, I. Vitev, and H. Xing, Phys. Rev. C 92, 054911 (2015).
- [9] M. Aaboud *et al.* (ATLAS Collaboration), Nucl. Phys. A 978, 65 (2018).
- [10] M. Gyulassy and X.-n. Wang, Nucl. Phys. B 420, 583 (1994).
- [11] R. Baier, Y. L. Dokshitzer, S. Peigne, and D. Schiff, Phys. Lett. B 345, 277 (1995).
- [12] R. Baier, Y. L. Dokshitzer, A. H. Mueller, S. Peigne, and D. Schiff, Nucl. Phys. B 484, 265 (1997).
- [13] B. G. Zakharov, JETP Lett. 63, 952 (1996).
- [14] J. Adams et al. (STAR Collaboration), Phys. Rev. Lett. 91, 172302 (2003).
- [15] K. Adcox et al. (PHENIX Collaboration), Phys. Rev. Lett. 88, 022301 (2002).
- [16] S. Moretti, L. Lonnblad, and T. Sjostrand, J. High Energy Phys. 08 (1998) 001.
- [17] G. C. Blazey *et al.*, in *Physics at Run II: QCD and Weak Boson Physics Workshop: Final General Meeting* (https://inspirehep.net/literature/526927, 2000), pp. 47–77.
- [18] S. D. Ellis, J. Huston, K. Hatakeyama, P. Loch, and M. Tonnesmann, Prog. Part. Nucl. Phys. 60, 484 (2008).
- [19] M. Cacciari, G. P. Salam, and G. Soyez, Eur. Phys. J. C 72, 1896 (2012).
- [20] G. P. Salam, Eur. Phys. J. C 67, 637 (2010).
- [21] A. Ali and G. Kramer, Eur. Phys. J. H 36, 245 (2011).
- [22] M. Gyulassy, I. Vitev, X.-N. Wang, and B.-W. Zhang, *Quark Gluon Plasma 3* (World Scientific, Singapore, 2003), pp. 123–191.
- [23] X.-N. Wang, Eur. Phys. J. C 43, 223 (2005).
- [24] U. A. Wiedemann, *Relativistic Heavy Ion Physics*, Landolt-Bornstein, Vol. 23 (Springer-Verlag, Berlin, Heidelberg, 2010), pp. 521–562.
- [25] K. C. Zapp, F. Krauss, and U. A. Wiedemann, J. High Energy Phys. 03 (2013) 080.
- [26] L. Adamczyk *et al.* (STAR Collaboration), Phys. Rev. Lett. 112, 122301 (2014).
- [27] A. Adare *et al.* (PHENIX Collaboration), Phys. Rev. Lett. 116, 122301 (2016).
- [28] L. Adamczyk *et al.* (STAR Collaboration), Phys. Rev. Lett. 119, 062301 (2017).
- [29] A. Timilsina (PHENIX Collaboration), Nucl. Phys. A 956, 637 (2016).
- [30] L. Adamczyk *et al.* (STAR Collaboration), Phys. Rev. C 96, 024905 (2017).
- [31] J. D. Osborn (PHENIX Collaboration), Nucl. Phys. A 982, 591 (2019).

- [32] J. Adam *et al.* (STAR Collaboration), Phys. Rev. C 102, 054913 (2020).
- [33] G. Aad et al. (ATLAS Collaboration), Phys. Rev. Lett. 105, 252303 (2010).
- [34] S. Chatrchyan *et al.* (CMS Collaboration), Phys. Rev. C 84, 024906 (2011).
- [35] S. Chatrchyan *et al.* (CMS Collaboration), Phys. Lett. B 712, 176 (2012).
- [36] G. Aad *et al.* (ATLAS Collaboration), Phys. Lett. B **719**, 220 (2013).
- [37] B. Abelev *et al.* (ALICE Collaboration), J. High Energy Phys. 03 (2014) 013.
- [38] G. Aad et al. (ATLAS Collaboration), Phys. Rev. Lett. 111, 152301 (2013).
- [39] G. Aad et al. (ATLAS Collaboration), Phys. Lett. B 739, 320 (2014).
- [40] G. Aad et al. (ATLAS Collaboration), Phys. Rev. Lett. 114, 072302 (2015).
- [41] J. Adam *et al.* (ALICE Collaboration), Phys. Lett. B **746**, 1
- [42] J. Adam *et al.* (ALICE Collaboration), J. High Energy Phys. 09 (2015) 170.
- [43] J. Adam *et al.* (ALICE Collaboration), Phys. Lett. B 753, 511 (2016).
- [44] V. Khachatryan *et al.* (CMS Collaboration), Phys. Rev. C 96, 015202 (2017).
- [45] M. Aaboud *et al.* (ATLAS Collaboration), Phys. Lett. B 790, 108 (2019).
- [46] M. Aaboud *et al.* (ATLAS Collaboration), Phys. Rev. C 100, 034903 (2019).
- [47] S. Acharya *et al.* (ALICE Collaboration), Phys. Rev. C 101, 034911 (2020).
- [48] S. Chatrchyan et al. (CMS Collaboration), J. High Energy Phys. 10 (2012) 087.
- [49] S. Chatrchyan *et al.* (CMS Collaboration), Phys. Rev. C 90, 024908 (2014).
- [50] M. Aaboud *et al.* (ATLAS Collaboration), Eur. Phys. J. C 77, 379 (2017).
- [51] A. M. Sirunyan *et al.* (CMS Collaboration), Phys. Rev. Lett. 121, 242301 (2018).
- [52] M. Aaboud *et al.* (ATLAS Collaboration), Phys. Rev. C 98, 024908 (2018).
- [53] M. Aaboud *et al.* (ATLAS Collaboration), Phys. Rev. Lett. 123, 042001 (2019).
- [54] S. Chatrchyan *et al.* (CMS Collaboration), Phys. Lett. B 730, 243 (2014).
- [55] V. Khachatryan et al. (CMS Collaboration), J. High Energy Phys. 01 (2016) 006.
- [56] V. Khachatryan et al. (CMS Collaboration), J. High Energy Phys. 11 (2016) 055.
- [57] V. Khachatryan et al. (CMS Collaboration), J. High Energy Phys. 02 (2016) 156.
- [58] A. M. Sirunyan *et al.* (CMS Collaboration), Phys. Rev. Lett. 122, 152001 (2019).
- [59] S. Acharya *et al.* (ALICE Collaboration), Phys. Lett. B 776, 249 (2018).
- [60] A. M. Sirunyan *et al.* (CMS Collaboration), J. High Energy Phys. 10 (2018) 161.
- [61] Tech. Rep., CERN, Geneva (2018), all figures including auxiliary figures are available at https://atlas.web.cern.ch/ Atlas/GROUPS/PHYSICS/CONFNOTES/ATLAS-CONF-2018-014, https://cds.cern.ch/record/2319867.

- [62] A. M. Sirunyan *et al.* (CMS Collaboration), Phys. Rev. Lett. 120, 142302 (2018).
- [63] S. Acharya *et al.* (ALICE Collaboration), Phys. Lett. B 802, 135227 (2020).
- [64] Tech. Rep., CERN, Geneva (2019), all figures including auxiliary figures are available at https://atlas.web.cern.ch/ Atlas/GROUPS/PHYSICS/CONFNOTES/ATLAS-CONF-2019-056, http://cds.cern.ch/record/2701506.
- [65] J.-P. Blaizot and Y. Mehtar-Tani, Int. J. Mod. Phys. E 24, 1530012 (2015).
- [66] G.-Y. Qin and X.-N. Wang, Int. J. Mod. Phys. E 24, 1530014 (2015).
- [67] Y. Mehtar-Tani, Nucl. Part. Phys. Proc. 276-278, 41 (2016).
- [68] M. Connors, C. Nattrass, R. Reed, and S. Salur, Rev. Mod. Phys. 90, 025005 (2018).
- [69] S. Cao and X.-N. Wang, Rept. Prog. Phys. 84, 024301 (2021).
- [70] V. N. Gribov and L. N. Lipatov, Sov. J. Nucl. Phys. 15, 438 (1972).
- [71] Y. L. Dokshitzer, Sov. Phys. JETP 46, 641 (1977).
- [72] G. Altarelli and G. Parisi, Nucl. Phys. B 126, 298 (1977).
- [73] Y. Mehtar-Tani and K. Tywoniuk, J. High Energy Phys. 04 (2017) 125.
- [74] L. Apolinário, A. Cordeiro, and K. Zapp, Eur. Phys. J. C 81, 561 (2021).
- [75] Y. Mehtar-Tani, D. Pablos, and K. Tywoniuk, Phys. Rev. Lett. 127, 252301 (2021).
- [76] R. Baier, Y. L. Dokshitzer, A. H. Mueller, S. Peigne, and D. Schiff, Nucl. Phys. B 483, 291 (1997).
- [77] K. Zapp, G. Ingelman, J. Rathsman, and J. Stachel, Phys. Lett. B **637**, 179 (2006).
- [78] K. C. Zapp, J. Stachel, and U. A. Wiedemann, J. High Energy Phys. 07 (2011) 118.
- [79] K. M. Burke, A. Buzzatti, N. Chang, C. Gale, M. Gyulassy, U. Heinz, S. Jeon, A. Majumder, B. Muller, G. Y. Qin, B. Schenke, C. Shen, X. N. Wang, J. Xu, C. Young, and H. Zhang, (JET Collaboration), Phys. Rev. C 90, 014909 (2014).
- [80] J. Casalderrey-Solana, Y. Mehtar-Tani, C. A. Salgado, and K. Tywoniuk, Phys. Lett. B **725**, 357 (2013).
- [81] Y. Mehtar-Tani and K. Tywoniuk, Phys. Lett. B **744**, 284 (2015).
- [82] P. Caucal, A. Soto-Ontoso, and A. Takacs, arXiv:2111.14768.
- [83] P. Caucal and Y. Mehtar-Tani, arXiv:2109.12041.
- [84] P. Caucal, A. Soto-Ontoso, and A. Takacs, J. High Energy Phys. 07 (2021) 020.

- [85] Y.-T. Chien and I. Vitev, Phys. Rev. Lett. 119, 112301 (2017).
- [86] L. Apolinário, J. G. Milhano, M. Ploskon, and X. Zhang, Eur. Phys. J. C 78, 529 (2018).
- [87] G. Milhano, U. A. Wiedemann, and K. C. Zapp, Phys. Lett. B 779, 409 (2018).
- [88] Y. Mehtar-Tani and K. Tywoniuk, J. High Energy Phys. 06 (2020) 187.
- [89] S. P. Adhya, C. A. Salgado, M. Spousta, and K. Tywoniuk, J. High Energy Phys. 07 (2020) 150.
- [90] C. Andres, L. Apolinário, and F. Dominguez, J. High Energy Phys. 07 (2020) 114.
- [91] T. Renk, Phys. Rev. C 87, 024905 (2013).
- [92] K. H. Ackermann *et al.* (STAR Collaboration), Nucl. Instrum. Meth. A 499, 624 (2003).
- [93] M. Anderson et al., Nucl. Instrum. Meth. A 499, 659 (2003).
- [94] M. Beddo *et al.* (STAR Collaboration), Nucl. Instrum. Meth. A 499, 725 (2003).
- [95] J. Adam *et al.* (STAR Collaboration), Phys. Rev. D **100**, 052005 (2019).
- [96] J. Adam et al. (STAR Collaboration), Phys. Lett. B 811, 135846 (2020).
- [97] M. Cacciari, G. P. Salam, and G. Soyez, J. High Energy Phys. 04 (2008) 063.
- [98] P. Berta, M. Spousta, D. W. Miller, and R. Leitner, J. High Energy Phys. 06 (2014) 092.
- [99] M. Dasgupta, A. Fregoso, S. Marzani, and G. P. Salam, J. High Energy Phys. 09 (2013) 029.
- [100] A. J. Larkoski, S. Marzani, G. Soyez, and J. Thaler, J. High Energy Phys. 05 (2014) 146.
- [101] A. J. Larkoski, S. Marzani, and J. Thaler, Phys. Rev. D 91, 111501(R) (2015).
- [102] J. Mulligan and M. Ploskon, Phys. Rev. C **102**, 044913 (2020).
- [103] T. Adye, in *PHYSTAT 2011* (CERN, Geneva, 2011), p. 313.
- [104] T. Sjostrand, S. Mrenna, and P. Z. Skands, J. High Energy Phys. 05 (2006) 026.
- [105] T. Sjöstrand, S. Ask, J. R. Christiansen, R. Corke, N. Desai, P. Ilten, S. Mrenna, S. Prestel, C. O. Rasmussen, and P. Z. Skands, Comput. Phys. Commun. 191, 159 (2015).
- [106] M. Bahr et al., Eur. Phys. J. C 58, 639 (2008).
- [107] J. Bellm et al., Eur. Phys. J. C 76, 196 (2016).
- [108] L. D. Landau and I. Pomeranchuk, Dokl. Akad. Nauk Ser. Fiz. 92, 735 (1953).
- [109] A. B. Migdal, Phys. Rev. 103, 1811 (1956).
- [110] X.-N. Wang, M. Gyulassy, and M. Plumer, Phys. Rev. D 51, 3436 (1995).